# UNITED STATES SECURITIES AND EXCHANGE COMMISSION

WASHINGTON, D.C. 20549

# FORM 8-K

### CURRENT REPORT

Pursuant to Section 13 or 15(d) of the Securities Exchange Act of 1934 Date of Report (Date of earliest event reported): April 26, 2023

# **ACCURAY INCORPORATED**

(Exact name of Registrant as Specified in Its Charter)

Delaware (State or Other Jurisdiction of Incorporation) 001-33301 (Commission File Number) 20-8370041 (IRS Employer Identification No.)

1310 Chesapeake Terrace Sunnyvale, California (Address of Principal Executive Offices)

94089 (Zip Code)

Registrant's Telephone Number, Including Area Code: 408 716-4600

(Former Name or Former Address, if Changed Since Last Report)

Check the appropriate box below if the Form 8-K filing is intended to simultaneously satisfy the filing obligation of the registrant under any of the following provisions:

□ Written communications pursuant to Rule 425 under the Securities Act (17 CFR 230.425)

□ Soliciting material pursuant to Rule 14a-12 under the Exchange Act (17 CFR 240.14a-12)

D Pre-commencement communications pursuant to Rule 14d-2(b) under the Exchange Act (17 CFR 240.14d-2(b))

D Pre-commencement communications pursuant to Rule 13e-4(c) under the Exchange Act (17 CFR 240.13e-4(c))

### Securities registered pursuant to Section 12(b) of the Act:

	Trading	
Title of each class	Symbol(s)	Name of each exchange on which registered
Common Stock, \$0.001 par value per share	ARAY	The Nasdag Stock Market LLC

Indicate by check mark whether the registrant is an emerging growth company as defined in Rule 405 of the Securities Act of 1933 (§ 230.405 of this chapter) or Rule 12b-2 of the Securities Exchange Act of 1934 (§ 240.12b-2 of this chapter).

Emerging growth company  $\Box$ 

If an emerging growth company, indicate by check mark if the registrant has elected not to use the extended transition period for complying with any new or revised financial accounting standards provided pursuant to Section 13(a) of the Exchange Act.

### Item 2.02 Results of Operations and Financial Condition.

On April 26, 2023, Accuray Incorporated (the "Company") issued a press release announcing its financial results for the third quarter ended March 31, 2023. A copy of the Company's press release dated April 26, 2023, titled "Accuray Reports Fiscal 2023 Third Quarter Financial Results" is attached hereto as Exhibit 99.1 and is incorporated herein by reference.

The foregoing information (including the exhibit hereto) is being furnished under "Item 2.02 Results of Operations and Financial Condition" and shall not be deemed "filed" for purposes of Section 18 of the Securities Exchange Act of 1934, as amended (the "Exchange Act"), nor shall it be deemed incorporated by reference in any filing under the Securities Act of 1933, as amended (the "Securities Act"), except as shall be expressly set forth by specific reference in such filing.

### Item 7.01 Regulation FD Disclosure.

Spokespersons of the Company plan to present the information in the presentation attached hereto as Exhibit 99.2 to analysts and investors from time to time on or after April 26, 2023. The presentation will be available on the Company's Investor Relations website at: http://investors.accuray.com.

The furnishing of the attached presentation is not an admission as to the materiality of any information therein. The information contained in the presentation is summary information that is intended to be considered in the context of more complete information included in the Company's filings with the U.S. Securities and Exchange Commission and other public announcements that the Company has made and may make from time to time by press release or otherwise. The Company undertakes no duty or obligation to update or revise the information contained in this report. For important information about forward looking statements, see the slide titled "Forward-Looking Statements" in Exhibit 99.2 attached hereto.

The information set forth under Item 2.02 of this Current Report on Form 8-K is incorporated by reference into this Item 7.01.

The information contained in this Item 7.01 disclosure, including Exhibit 99.1 and Exhibit 99.2, is furnished pursuant to Item 7.01 and shall not be deemed to be "filed" for the purposes of Section 18 of the Exchange Act or otherwise subject to the liabilities of that Section, nor shall it be incorporated by reference into a filing under the Securities Act or the Exchange Act, except as shall be expressly set forth by specific reference in such a filing.

### Item 9.01 Financial Statements and Exhibits.

(d) Exhibits.

Exhibit No.	Description
99.1	Press release dated April 26, 2023, titled "Accuray Reports Fiscal 2023 Third Quarter Financial Results"
99.2	Accuray Third Quarter Fiscal 2023 Earnings Call Presentation
104	Cover Page Interactive Data File (embedded within the Inline XBRL document)

2

## SIGNATURES

Pursuant to the requirements of the Securities Exchange Act of 1934, the registrant has duly caused this report to be signed on its behalf by the undersigned thereunto duly authorized.

### ACCURAY INCORPORATED

Date: April 26, 2023

By:

/s/ Ali Pervaiz

Ali Pervaiz Senior Vice President & Chief Financial Officer

# ACCURAY

### Accuray Reports Fiscal 2023 Third Quarter Financial Results

### Company delivers record quarterly revenue and unit volume in Q3; Reiterates fiscal year guidance

SUNNYVALE, Calif., April 26, 2023 — Accuraty Incorporated (NASDAQ: ARAY) today reported financial results for the third quarter of fiscal 2023 ended March 31, 2023.

### Third Quarter Fiscal 2023 Summary

- Net revenue of \$118.1 million increased 22.8 percent from the same period in the prior fiscal year. Net revenue on a constant currency basis was \$122.1 million, which represents a 27.0 percent increase versus the same period in the prior fiscal year.
- GAAP net income of \$0.6 million, as compared to GAAP net loss of \$1.0 million in the same period in the prior fiscal year. Adjusted EBITDA of \$8.3 million, as compared to adjusted EBITDA of \$5.4 million in the same period in the prior fiscal year, which represents a 53.5 percent increase.
- Gross orders of \$73.8 million with a 3.0 percent increase in unit volume compared to the same period in the prior fiscal year represented a book to bill ratio of 1.2. Gross orders on a constant currency basis were \$76.7 million.

### **Other Recent Operational Highlights**

- Shipped 30 systems setting a new record of quarterly shipments and 67 percent growth compared to 18 systems shipped in the prior year period.
- Achieved 1,000+ installed system milestone with 4 percent global installed base growth year over year lifted by 31 percent growth of installed systems in China.
- 45 percent global product revenue growth year over year reflects strong customer adoption.
- PACE-A trial data indicates SBRT preserves urinary continence and sexual function better than surgery in men with prostate cancer.

"Accuray delivered strong revenue and EBITDA growth in the third quarter driven by growing global demand for our advanced radiotherapy solutions," said Suzanne Winter, Chief Executive Officer. "Our teams are laser focused on making meaningful progress against our long-term strategic goals. We believe our investments in technology innovation, focus on operational discipline and strategic partnerships, matched with a best-in-class team, will enable us to transform radiotherapy care and bring value to patients and healthcare providers worldwide."

### **Fiscal Third Quarter Results**

Total net revenue in the third quarter of fiscal 2023 was \$118.1 million, compared to \$96.2 million in the prior fiscal year third quarter. Product revenue in the third quarter of fiscal 2023 was \$62.8 million, compared to \$43.2 million in the prior fiscal year third quarter, while service revenue for the third quarter of fiscal 2023 was \$55.2 million, compared to \$53.0 million in the prior fiscal year third quarter.

Total gross profit in the third quarter of fiscal 2023 was \$38.7 million, or 32.8 percent of total net revenue, compared to total gross profit of \$34.8 million, or 36.2 percent of total net revenue, in the prior fiscal year third quarter.

Operating expenses in the third quarter of fiscal 2023 were \$36.4 million, including non-recurring charges of \$0.8 million for restructuring charges and \$1.1 million of ERP and ERP related expenditures, compared to \$35.1 million in the prior fiscal year third quarter. Excluding these non-recurring charges, total operating expenses were down 1.5 percent compared to the same period in the prior fiscal year third quarter.

Net income in the third quarter of fiscal 2023 was \$0.6 million, or \$0.01 per share, compared to a net loss of \$1.0 million, or \$0.01 per share, in the prior fiscal year third quarter. Adjusted EBITDA in the third quarter of fiscal 2023 was \$8.3 million, compared to \$5.4 million in the prior fiscal year third quarter.

Gross product orders in the third quarter of fiscal 2023 totaled \$73.8 million compared to \$88.6 million in the prior fiscal year third quarter. Order backlog as of March 31, 2023 was \$506.6 million, approximately 12.7 percent lower than at the end of the prior fiscal year third quarter. In the third quarter of fiscal year 2023, there were \$5.2 million in order cancellations and \$26.4 million in orders aged out as they were more than 30 months in age.

Cash, cash equivalents, and short-term restricted cash were \$89.2 million as of March 31, 2023, an increase of \$21.3 million from December 31, 2022.

### **Fiscal Nine Months Results**

Total net revenue in the nine months ended March 31, 2023 was \$329.3 million, compared to \$319.9 million in the same prior fiscal year period. Product revenue for the nine months ended March 31, 2023 was \$170.7 million, compared to \$156.7 million in the same prior fiscal year period, while service revenue totaled \$158.6 million, compared to \$163.2 million in the same prior fiscal year period.

Total gross profit in the nine months ended March 31, 2023 was \$116.3 million, or 35.3 percent of total net revenue, compared to total gross profit of \$116.9 million, or 36.6 percent of total net revenue in the same prior fiscal year period.

Operating expenses in the nine months ended March 31, 2023 were \$113.4 million, including non-recurring charges of \$2.7 million for restructuring charges and \$2.2 million of ERP and ERP related expenditures, compared to \$110.8 million in the same prior fiscal year period. Excluding these non-recurring charges, total operating expenses were down 2.1 percent compared to the same prior fiscal year period.

Net loss in the nine months ended March 31, 2023 was \$6.7 million, or \$0.07 per share, compared to a net loss of \$1.9 million, or \$0.02 per share, in the same prior fiscal year period. Adjusted EBITDA for the nine months ended March 31, 2023, was \$18.7 million, compared to \$17.7 million in the same prior fiscal year period.

Gross product orders in the nine months ended March 31, 2023 totaled \$222.6 million, compared to \$243.9 million in the same prior fiscal year period. Order backlog as of March 31, 2023 was \$506.6 million, approximately 12.7 percent lower than at the end of same period in the prior fiscal year period.

### Fiscal Year 2023 Financial Guidance

Accuray's financial guidance is based on current expectations. The following statements are forward-looking and actual results could differ materially depending on market conditions, the impact of the current global economic environment and the Covid-19 pandemic, supply chain disruption, and the factors set forth under "Safe Harbor Statement" below.

The company is reaffirming guidance for fiscal year 2023 as follows:

- Total revenue is expected in the range of \$447.0 million to \$455.0 million, representing a year-over-year growth at the midpoint of the range of 5 percent.
- Adjusted EBITDA is expected in the range of \$26.0 million to \$30.0 million.

Guidance for non-GAAP financial measures excludes depreciation and amortization, stock-based compensation, interest expense, provision for income taxes, restructuring charges and ERP and ERP related expenditures. For more information regarding the non-GAAP financial measures discussed in this press release, please see "Use of Non-GAAP Financial Measures" below.

### **Conference Call Information**

Accurate will host a conference call beginning at 1:30 p.m. PT/4:30 p.m. ET today to discuss results for the third quarter of fiscal 2023 as well as recent corporate developments. Conference call dial-in information is as follows:

- U.S. callers: (833) 316-0563
- International callers: (412) 317-5747

Individuals interested in listening to the live conference call via the Internet may do so by logging on to the Investor Relations section of Accuray's website, www.accuray.com. There will be a slide presentation accompanying today's event which can also be accessed on the company's Investor Relations page at www.accuray.com.

In addition, a taped replay of the conference call will be available beginning approximately one hour after the call's conclusion and will be available for seven days. The replay number is (877) 344-7529 (USA), or (412) 317-0088 (International), Conference ID: 3072079. An archived webcast will also be available on Accuray's website until Accuray announces its results for the fourth quarter of fiscal 2023.

### **Use of Non-GAAP Financial Measures**

Accuray reports its financial results in accordance with generally accepted accounting principles in the United States (GAAP) and the rules of the SEC. To supplement its financial statements prepared and presented in accordance with GAAP, Accuray uses certain non-GAAP financial measures, such as adjusted EBITDA, gross orders on a constant currency basis and net revenue on a constant currency basis.

Accuray has supplemented its GAAP net income (loss) with a non-GAAP measure of adjusted earnings before interest, taxes, depreciation, amortization and stock-based compensation ("adjusted EBITDA"). The calculation of adjusted EBITDA also excludes certain non-recurring, irregular and one-time items, including restructuring charges and ERP and ERP related expenditures. Management believes that this non-GAAP financial measure provides useful supplemental information to management and investors regarding the performance of the company and facilitates a meaningful comparison of results for current periods with previous operating results. A reconciliation of GAAP net income (loss) (the most directly comparable GAAP measure) to non-GAAP adjusted EBITDA is provided in the schedules below.

Accuray has also reported certain operating results on a constant currency basis in order to facilitate period-to-period comparisons of its results without regard to the impact of foreign currency exchange rate fluctuations. Management believes disclosure of non-GAAP constant currency results is helpful to investors because it facilitates period-to-period comparisons of the company's results by increasing the transparency of the underlying performance by excluding the impact of foreign currency exchange rate fluctuations. The GAAP measure most directly comparable to net revenue on a constant currency basis is revenue. The GAAP measure most directly comparable to gross orders on a constant currency basis is gross orders. Accuray calculates the constant currency amounts by translating local currency amounts in the current period using the same foreign translation rate used in the prior period being compared against rather than the actual exchange rate in effect during the current period.

There are limitations in using these non-GAAP financial measures because they are not prepared in accordance with GAAP and may not be directly comparable to similarly titled measures used by other companies. These non-GAAP financial measures should not be considered in isolation or as a substitute for comparable GAAP financial measures. Investors and potential investors should consider non-GAAP financial measures only in conjunction with the company's consolidated financial statements prepared in accordance with GAAP.

### About Accuray

Accuray Incorporated (Nasdaq: ARAY) is committed to expanding the powerful potential of radiation therapy to improve as many lives as possible. We invent unique, market-changing solutions that are designed to deliver radiation treatments for even the most complex cases—while making commonly treatable cases even easier—to meet the full spectrum of patient needs. We are dedicated to continuous innovation in radiation therapy for oncology, neuro-radiosurgery, and

beyond, as we partner with clinicians and administrators, empowering them to help patients get back to their lives, faster. Accuray is headquartered in Sunnyvale, California, with facilities worldwide.

### Safe Harbor Statement

Statements made in this press release that are not statements of historical fact are forward-looking statements and are subject to the "safe harbor" provisions of the Private Securities Litigation Reform Act of 1995. Forward-looking statements in this press release relate, but are not limited, to the company's future results of operations, including expectations regarding: total revenue and adjusted EBITDA; the effect of the global economic environment and the COVID-19 pandemic on the company and the market in general, including with respect to the company's ability to navigate supply chain, logistics, macroeconomic, and foreign exchange challenges; delivering on the company's growth agenda, progressing against long-term strategic goals, and executing on strategic partnerships; the company's ability to transform radiotherapy care and create value for customers, patients, employees, and shareholders; expectations regarding commercial strategy and execution as well as growth opportunities; expectations regarding the market in China as well as with respect to the company's China joint venture and other strategic partnerships, including expected timing of regulatory clearances; expectations related to the markets in which the company operates; the company's ability to accelerate profitability in the long run; the impact of strategic pricing actions on revenue and gross margins; and the company's ability to deliver on its promise to improve the outcome and quality of life of patients. These forward-looking statements involve risks and uncertainties. If any of these risk or uncertainties materialize, or if any of the company's assumptions prove incorrect, actual results could differ materially from the results express or implied by these forward-looking statements. These risks and uncertainties include, but are not limited to, the effect of the global macroeconomic environment, including foreign exchange, and the COVID-19 pandemic on the operations of the company and those of its customers and suppliers; disruptions to our supply chain, including increased logistics costs; the company's ability to achieve widespread market acceptance of its products; the company's ability to realize the expected benefits of the China joint venture and other partnerships; risks inherent in international operations; the company's ability to maintain or increase its gross margins on product sales and services; delays in regulatory approvals or the development or release of new offerings; the company's ability to meet the covenants under its credit facilities; the company's ability to convert backlog to revenue; and such other risks identified under the heading "Risk Factors" in the company's Quarterly Report on Form 10-Q, filed with the Securities and Exchange Commission (the "SEC") on February 2, 2023 and as updated periodically with the company's other filings with the SEC.

Forward-looking statements speak only as of the date the statements are made and are based on information available to the company at the time those statements are made and/or management's good faith belief as of that time with respect to future events. The company assumes no obligation to update forward-looking statements to reflect actual performance or results, changes in assumptions or changes in other factors affecting forward-looking information, except to the extent required by applicable securities laws. Accordingly, investors should not put undue reliance on any forward-looking statements.

Aman Patel, CFA Investor Relations, ICR-Westwicke +1 (443) 450-4191 aman.patel@westwicke.com Beth Kaplan Public Relations Director, Accuray +1 (408) 789-4426 bkaplan@accuray.com

###

Financial Tables to Follow

# Accuray Incorporated Condensed Consolidated Statements of Operations (in thousands, except per share data) (Unaudited)

		Three Months Ended March 31,		Nine Months En March 31,			
		2023		2022		2023	 2022
Net revenue:							
Products	\$	62,846	\$	43,198	\$	170,738	\$ 156,678
Services		55,214		52,971		158,575	 163,208
Total net revenue		118,060		96,169		329,313	319,886
Cost of revenue:							
Cost of products		43,529		28,371		111,627	95,400
Cost of services		35,813		33,014		101,404	 107,551
Total cost of revenue		79,342		61,385		213,031	 202,951
Gross profit		38,718		34,784		116,282	116,935
Operating expenses:							
Research and development		14,209		14,104		42,942	43,183
Selling and marketing		11,130		10,798		35,511	35,302
General and administrative		11,063		10,174		34,990	 32,350
Total operating expenses		36,402		35,076		113,443	 110,835
Income (loss) from operations		2,316		(292)		2,839	 6,100
Income on equity method investment, net		2,027		1,946		960	774
Other expense, net		(3,222)		(2,293)		(8,611)	(7,451
Income (loss) before provision for income taxes		1,121		(639)		(4,812)	(577
Provision for income taxes		522		407		1,912	1,318
Net income (loss)	\$	599	\$	(1,046)	\$	(6,724)	\$ (1,895
Net income (loss) per share - basic	\$	0.01	\$	(0.01)	\$	(0.07)	\$ (0.02
Net income (loss) per share - diluted	\$	0.01	\$	(0.01)	\$	(0.07)	\$ (0.02
Weighted average common shares used in computing loss per share:			-				
Basic	_	95,522		92,761		94,532	 91,780
Diluted		97,455		92,761		94,532	 91,780

### Accuray Incorporated Condensed Consolidated Balance Sheets (in thousands) (Unaudited)

	March 31, 2023		June 30, 2022
Assets			
Current assets:			
Cash and cash equivalents	\$ 89,057	\$	88,737
Restricted cash	189		204
Accounts receivable, net	77,350		94,442
Inventories	150,581		142,254
Prepaid expenses and other current assets	25,455		23,794
Deferred cost of revenue	283		1,459
Total current assets	342,915	-	350,890
Property and equipment, net	11,722		12,685
Investment in joint venture	12,217		13,879
Operating lease right-of-use assets, net	24,408		16,798
Goodwill	57,807		57,840
Intangible assets, net	257		250
Long-term restricted cash	1,604		1,213
Other assets	24,790		19,294
Total assets	\$ 475,720	\$	472,849
Liabilities and equity			
Current liabilities:			
Accounts payable	\$ 28,647	\$	31,337
Accrued compensation	21,434		29,441
Operating lease liabilities, current	4,009		8,567
Other accrued liabilities	36,811		30,285
Customer advances	22,078		25,290
Deferred revenue	73,137		75,375
Short-term debt	5,713		8,563
Total current liabilities	191,829		208,858
Operating lease liabilities, non-current	22,466		10,453
Long-term other liabilities	4,643		3,748
Deferred revenue, non-current	29,245		24,694
Long-term debt	172,832		171,907
Total liabilities	 421,015		419,660
Equity:			
Common stock	96		94
Additional paid-in capital	551,847		543,211
Accumulated other comprehensive income	2,342		2,406
Accumulated deficit	(499,580)		(492,522)
Total equity	 54,705		53,189
Total liabilities and equity	\$ 475,720	\$	472,849

# Accuray Incorporated Summary of Orders and Backlog

(in thousands, except book to bill ratio)

(Unaudited)

	Three Months Ended March 31,			Nine Months Ended March 31,			
	 2023		2022		2023		2022
Gross Orders	\$ 73,764	\$	88,561	\$	222,647	\$	243,926
Net Orders	54,737		43,542		115,176		124,488
Order Backlog	506,587		580,428		506,587		580,428
Book to bill ratio (a)	1.2		2.1		1.3		1.6

(a) Book to bill ratio is defined as gross orders for the period divided by product revenue for the period

## **Accuray Incorporated**

# Reconciliation of GAAP Net Income (Loss) to Adjusted Earnings Before Interest, Taxes, Depreciation,

Amortization and Stock-Based Compensation (Adjusted EBITDA) (in thousands)

(Unaudited)

Three Months Ended March 31,			Nine Months Ended March 31,			
2023		2022		2023		2022
\$ 599	\$	(1,046)	\$	(6,724)	\$	(1,895)
1,103		1,406		3,430		4,247
1,559		2,695		7,601		7,906
2,707		1,975		7,605		6,081
522		407		1,912		1,318
800		_		2,738		_
1,057				2,178		—
\$ 8,347	\$	5,437	\$	18,740	\$	17,657
\$	March    2023    \$<	March 31,    2023    \$ 599 \$    1,103    1,559    2,707    522    800    1,057	March 31,    2023  2022    \$  599  \$  (1,046)    1,103  1,406    1,559  2,695    2,707  1,975    522  407    800  —    1,057  —	March 31,  2022    2023  2022    \$  599  \$  (1,046)  \$    1,103  1,406  1,559  2,695  2,707  1,975    2,707  1,975  522  407  300     800   1,057	March 31,  March 31,    2023  2022  2023    \$  599  \$  (1,046)  \$  (6,724)    1,103  1,406  3,430  3,430  3,430  3,430    1,559  2,695  7,601  2,707  1,975  7,605    2,707  1,975  7,605  3,430  3,430  3,430  3,430    1,559  2,695  7,601  2,707  1,975  7,605  3,430    2,707  1,975  2,695  7,601  3,430  3,430  3,430  3,430  3,430  3,430  3,430  3,430  3,430  3,430  3,430  3,430  3,430  3,430  3,430  3,430  3,430  3,430  3,430  3,500 <td>March 31,  March 31,    2023  2023    \$  599  \$ (1,046)  \$ (6,724)  \$    1,103  1,406  3,430  1,559  2,695  7,601    2,707  1,975  7,605  1,912  1,912  1,912    800  —  2,738  2,178  1,057  -  2,178</td>	March 31,  March 31,    2023  2023    \$  599  \$ (1,046)  \$ (6,724)  \$    1,103  1,406  3,430  1,559  2,695  7,601    2,707  1,975  7,605  1,912  1,912  1,912    800  —  2,738  2,178  1,057  -  2,178

(a) consists of depreciation, primarily on property and equipment as well as amortization of intangibles.(b) consists primarily of interest expense associated with outstanding debt.

# Accuray Incorporated Forward-Looking Guidance

Reconciliation of Projected Net Income (Loss) to Projected Adjusted Earnings Before Interest, Taxes, Depreciation, Amortization and Stock-Based Compensation


# (Adjusted EBITDA)

(in thousands)

(Unaudited)

	Twelve Months Ending June 30, 2023			
		From		То
GAAP net loss	\$	(7,000)	\$	(3,000)
Depreciation and amortization (a)		4,500		4,500
Stock-based compensation		10,200		10,200
Interest expense, net (b)		10,000		10,000
Provision for income taxes		2,400		2,400
Restructuring charges		2,700		2,700
ERP and ERP related expenditures		3,200		3,200
Adjusted EBITDA	\$	26,000	\$	30,000
(a) consists of depreciation, primarily on property and equipment as well as amortization of intangibles.				

(a) consists of depreciation, primarily on property and equipment as well as amortization of intangibles.(b) consists primarily of interest expense associated with outstanding debt.



# Q3'FY23 Earnings Call

# April 26, 2023



# Forward-looking Statements

### This presentation is intended exclusively for investors. It is not intended for use in Sales or Marketing.

### Safe Harbor Statement

Safe Harbor Statement Statements in this presentation (including the oral commentary that accompanies it) that are not statements of historical fact are forward-looking statements and are subject to the "safe harbor" provisions of the Private Securities Litigation Reform Act of 1995. Forward-looking statements in this presentation relate, but are not limited, to: expectations regarding fiscal 2023 full-year adjusted EBITDA and revenue; our positioning and strategy for accelerating revenue growth and market share; expectations regarding our strategic areas of focus; expectations regarding market growth rates and market trends; and expectations related to our revenue growth and market share going forward. Forward-looking statements generally can be identified by words such as "anticipates," believes," "estimates," "expects," "intends," "plans," "projects," "may," will be," will continue," and similar expressions. These forward-looking statements involve risks and uncertainties that could cause actual results to differ materially from expectations. These risks and uncertainties include, but are not limited to: the effects of the COVID-19 pandemic on our business, financial condition, results of operations or cash flows; disruptions to our supply chain, including increased logistics costs; our ability to achieve widespread market acceptance of our products, including new product offerings and improvements; our ability to develop new products to enhance existing products to meet customers needs and compete favorably in the market; our ability to realize the expected benefits of the joint-venture and services; delays in regulatory approvals or the development or release of new offerings; our ability to maintain or increase our gross margins on product sales and services; delays in regulatory approvals or the development or release of new offerings; our ability to maintain or increase our gross margins on product sales and services; delays in regulatory approvals or the development or release of new offeri

Forward-looking statements speak only as of the date the statements are made and are based on information available to Accuray at the time those statements are made and/or management's good faith belief as of that time with respect to future events. Accuray assumes no obligation to update forward-looking statements to reflect actual performance or results, changes in assumptions or changes in other factors affecting forward-looking information, except to the extent required by applicable securities laws. Accordingly, investors should not place undue reliance on any forward-looking statements.

### Non-GAAP Financial Measures

This presentation also contains non-GAAP financial measures. Management believes that non-GAAP financial measures provide useful supplemental information to management and investors regarding the performance of the company and facilitates a more meaningful comparison of results for current periods with previous operating results. Additionally, these non-GAAP financial measures assist management in analyzing future trends, making strategic and business decisions, and establishing internal budgets and forecasts. A reconciliation of these non-GAAP financial measures to the most directly comparable GAAP measure is provided in the Appendix.

Accuracy has also reported certain operating results on a constant currency basis in order to facilitate period-to-period comparisons of its results without regard to the impact of foreign currency exchange rate fluctuations. Management believes disclosure of non-GAAP constant currency results is helpful to investors because it facilitates period-to-period comparisons of the company's results by increasing the transparency of the underlying performance by excluding the impact of foreign currency exchange rate fluctuations. Accuracy calculates the constant currency amounts by translating local currency amounts in the current period using the same foreign translation rate used in the prior period being compared against rather than the actual exchange rate in effect during the current period.

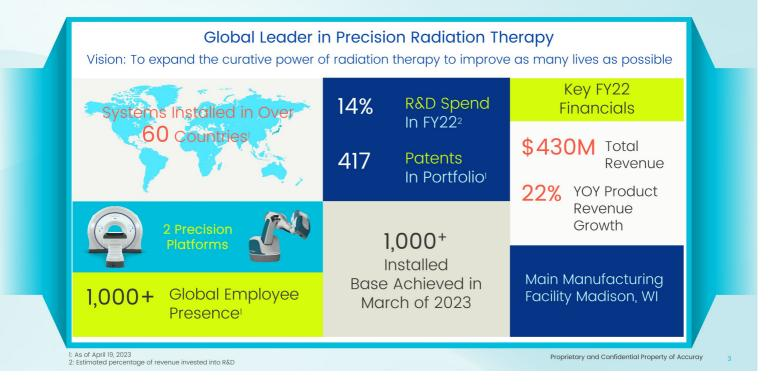
There are limitations in using these non-GAAP financial measures because they are not prepared in accordance with GAAP and may be different from non-GAAP financial measures used by other companies. These non-GAAP financial measures should not be considered in isolation or as a substitute for GAAP financial measures. Investors and potential investors should consider non-GAAP financial measures only in conjunction with the company's consolidated financial statements prepared in accordance with GAAP.

### Medical Advice Disclaimer

Accuray incorporated as a medical device manufacturer cannot and does not recommend specific treatment approaches. Individual results may vary

and Confidential Property of Accuray

# Accuray Overview



# **Executive Team**



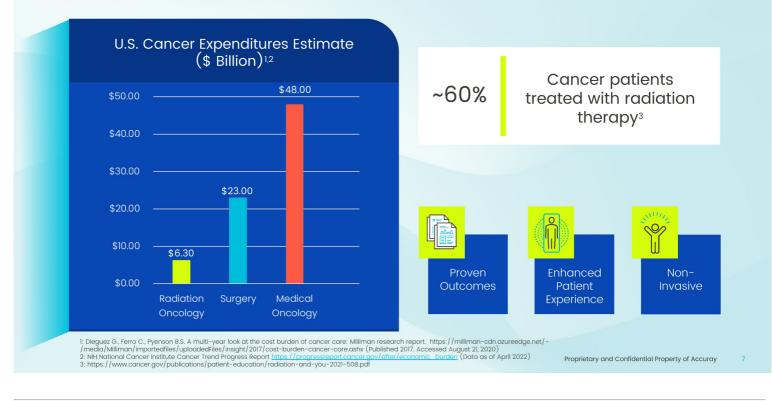
# Q3'FY23 Highlights

	Shipped 30 systems setting a new record of quarterly shipments and 67% growth compared to 18 systems shipped in the prior year period
$\mathbf{P}$	Achieved 1,000+ installed system milestone with 4% global installed base growth YOY lifted by 31% growth of installed systems in China
÷®;- ≙ÛÛ	45% global product revenue growth YOY reflects strong customer adoption
<u></u>	PACE-A trial data indicates SBRT preserves urinary continence and sexual function better than surgery in men with prostate cancer
	Proprietary and Confidential Property of Accuray

# Radiation Therapy Market<sup>1</sup>



# Strongly Positioned for Value-based Care



# Strategic Areas of Focus





# Q3'FY23 Financials

# ACCURAY

Strong financial performance

KEY FINANCIAL METRICS							
SM	Q3	Y/Y	Y/Y XFX <sup>2</sup>		<b>Y/Y</b>	YTD Y/Y XFX <sup>2</sup>	
Revenues	\$118.1M	23%	27%	\$329.3M	3%	8%	
Product	\$62.8M	45%	50%	\$170.7M	9%	13%	
Service	\$55.2M	4%	8%	\$158.6M	(3%)		
Op. Expenses	\$36.4M	4%		\$113.4M	2%		
R&D	\$14.2M	1%		\$42.9M	(1%)		
SG&A	\$22.2M	6%		\$70.5M	4%		
Adj. EBITDA	\$8.3M	54%		\$18.7M	6%		

# Highlights


- Revenue growth of 23% with record shipments for the quarter amidst continuing FX challenges
- OPEX includes \$1M of SAP implementation related spend and \$800k of restructuring charges
- Reaffirming FY23 full year revenue guidance of \$447M to \$455M and adjusted EBITDA guidance of \$26M to \$30M<sup>1</sup>

<sup>1</sup>Adjusted EBITDA is a non-GAAP measure. Please see Slides 13, 14 and 16 for a reconciliation of Adjusted EBITDA to the most directly comparable GAAP measure <sup>2</sup> Percentages shown on a constant currency basis to facilitate period-to-period comparisons without regard to the impact of foreign currency exchange rate fluctuations

Proprietary and Confidential Property of Accuray 9

# Maintaining FY23 Guidance Communicated August 10, 2022

\$ in millions % = YoY Growth	FY22 Actual	FY23 Guidance Range	
Revenue	\$429.9M	<b>\$447M - \$455M</b> +4% - 6%	
Adjusted EBITDA <sup>1</sup>	\$22.8M	<b>\$26M - \$30M</b> +14% - 32%	



# ACCURAY

23% growth in revenue and 54% growth in adjusted EBIDTA in Q3<sup>'</sup>FY23 Positioned for Long-Term Strongest product portfolio and pipeline in company's history Revenue Growth and Market Multiple growth catalysts and Share Gain global commercial execution Focused on margin expansion and free cash flow Proprietary and Confidential Property of Accuray <sup>1</sup>Adjusted EBITDA is a non-GAAP measure. Please see Slides 15 and 16 for a reconciliation of Adjusted EBITDA to the most directly comparable GAAP measure.

ACCURAY

# <section-header><section-header><section-header><section-header><section-header><section-header><section-header><section-header><section-header><section-header><section-header><section-header><section-header>

GAAP to Adjusted EBITDA Q3 FY23 and Q3 FY22 Actual Reconciliation of Net Income (Loss) to Adjusted Earnings Before Interest, Taxes, Depreciation, Amortization and Stock-Based Compensation (Adjusted EBITDA)

	3	arch 31, 2022
GAAP net income (loss)	\$ 599	\$ (1,046)
Depreciation and amortization	1,103	1,406
Stock-based compensation	1,559	2,695
Interest expense, net	2,707	1,975
ERP and ERP related expenditures	1,057	0
Restructuring charges	800	0
Provision for income taxes	522	407
Adjusted EBITDA	\$ 8,347	\$ 5,437

# GAAP to Adjusted EBITDA YTD Q3 FY23 and YTD Q3FY22 Actual Reconciliation of Net Income (Loss) to Adjusted Earnings Before Interest, Taxes, Depreciation, Amortization and Stock-Based Compensation (Adjusted EBITDA)

\$K	Months Ended March 31, 2023	Nine Mont Marc 20:	ch 31,
GAAP net income (loss)	\$ (6,724)	\$	(1,895)
Depreciation and amortization	3,430		4,247
Stock-based compensation	7,601		7,906
Interest expense, net	7,605		6,081
ERP and ERP related expenditures	2,178		0
Restructuring charges	2,738		0
Provision for income taxes	1,912		1,318
Adjusted EBITDA	\$ 18,740	\$	17,657

GAAP to Adjusted EBITDA FY22 Actual Reconciliation of Net Income (Loss) to Adjusted Earnings Before Interest, Taxes, Depreciation, Amortization and Stock-Based Compensation (Adjusted EBITDA)

\$K	Twelve Months Ended June 30, 2022
GAAP net income (loss)	\$ (5,347)
Depreciation and amortization	5,522
Stock-based compensation	10,600
Interest expense, net	8,109
ERP and ERP related expenditures	594
One-time charge related to debt refinance and convertible exchange	0
Provision for income taxes	3,345
Adjusted EBITDA	\$ 22,823

# GAAP to Adjusted EBITDA FY23 – Forward Looking Guidance Actual Reconciliation of Net Income (Loss) to Adjusted Earnings Before Interest, Taxes, Depreciation, Amortization and Stock-Based Compensation (Adjusted EBITDA) ACCURAY

	Twelve Months Ended June 30, 2023		
\$K	From		То
GAAP net income (loss)	\$ (7,000)	\$	(3,000)
Depreciation and amortization	4,500		4,500
Stock-based compensation	10,200		10,200
Interest expense, net	10,000		10,000
ERP and ERP related expenditures	3,200		3,200
Restructuring charges	2,700		2,700
Provision for income taxes	2,400		2,400
Adjusted EBITDA	\$ 26,000	\$	30,000

Proprietary and Confidential Property of Accuray