UNITED STATES SECURITIES AND EXCHANGE COMMISSION

Washington, DC 20549

FORM 8-K

CURRENT REPORT Pursuant to Section 13 or 15(d) of the Securities Exchange Act of 1934

Date of Report (Date of earliest event reported): February 7, 2013

ACCURAY INCORPORATED

(Exact name of registrant as specified in its charter)

Delaware

(State or other jurisdiction of incorporation)

001-33301 (Commission File Number)

20-8370041

(IRS Employer Identification No.)

1310 Chesapeake Terrace Sunnyvale, California 94089

(Address of principal executive offices, including Zip Code)

Registrant's telephone number, including area code: (408) 716-4600

Check the appropriate box below if the Form 8-K filing is intended to simultaneously satisfy the filing obligation of the registrant under any of the following provisions:

- o Written communications pursuant to Rule 425 under the Securities Act (17 CFR 230.425)
- o Soliciting material pursuant to Rule 14a-12 under the Exchange Act (17 CFR 240.14a-12)
- o Pre-commencement communications pursuant to Rule 14d-2(b) under the Exchange Act (17 CFR 240.14d-2(b))
- o Pre-commencement communications pursuant to Rule 13e-4(c) under the Exchange Act (17 CFR 240.13e-4(c))

Item 2.03. Creation of a Direct Financial Obligation or an Obligation under an Off-Balance Sheet Arrangement of a Registrant.

Item 3.02. Unregistered Sales of Equity Securities.

On February 7, 2013, Accuray Incorporated ("Accuray") announced the pricing of its offering of \$100 million aggregate principal amount of its 3.50% Convertible Senior Notes due 2018 (the "Notes") to certain qualified institutional buyers (collectively, the "QIBs"). The Notes were offered and sold to the QIBs (the "Offering") pursuant to Rule 144A under the Securities Act of 1933, as amended (the "Securities Act"). Accuray received net proceeds of approximately \$96.1 million from the Offering, after deducting the initial purchasers' discount and commission and the estimated expenses of the Offering payable by Accuray. The closing of the Offering is expected to occur on February 13, 2013. Accuray has also granted to the initial purchasers of the notes the right to purchase up to an additional \$15 million aggregate principal amount of notes.

The Notes will be governed by an indenture between Accuray and The Bank of New York Mellon Trust Company, N.A., as trustee (the "Indenture"), to be dated February 13, 2013.

The Notes will bear interest at a rate of 3.50% per year, payable semi-annually in arrears in cash on February 1 and August 1 of each year, beginning on August 1, 2013. The Notes will mature on February 1, 2018, unless earlier repurchased or converted.

The Notes are convertible, as described below, into common stock of Accuray at an initial conversion rate equal to 187.6877 shares of common stock per \$1,000 principal amount of the Notes, which is equivalent to a conversion price of approximately \$5.33 per share of common stock, subject to adjustment.

Holders of the Notes may convert their Notes at any time until the close of business on the business day immediately preceding the maturity date.

Holders of the Notes who convert their Notes in connection with a make-whole fundamental change, as defined in the Indenture, may be entitled to a make-whole premium in the form of an increase in the conversion rate. Additionally, in the event of a fundamental change, as defined in the Indenture, holders of the Notes may require Accuracy to purchase all or a portion of their Notes at a fundamental change repurchase price equal to 100% of the principal amount of Notes, plus accrued and unpaid interest, if any, to, but not including, the fundamental change repurchase date.

Item 7.01. Regulation FD Disclosure.

On February 7, 2013, Accuray began using an investor presentation with respect to the Offering. A copy of the presentation is attached hereto as Exhibit 99.1 and is incorporated by reference herein.

The information contained in Item 7.01 of this Current Report on Form 8-K, including Exhibit 99.1 attached hereto shall not be deemed "filed" for purposes of Section 18 of the Securities Exchange Act of 1934 (the "Exchange Act"), nor shall it be deemed incorporated by reference in any filing under the Securities Act of 1933 or the Exchange Act.

Item 8.01. Other Events.

On February 7, 2013, Accuracy issued a press release describing the Offering, which is filed as Exhibit 99.1 to this Current Report on Form 8-K and is incorporated herein by reference.

Item 9.01. Financial Statements and Exhibits.

(d) Exhibits.

Number	Description							
99.1	Investor Presentation, dated February 7, 2013.							
99.2	Press Release dated February 7, 2013, titled "Accuray Prices Offering of \$100 Million 3.50% Convertible Senior Notes."							
	2							

SIGNATURES

Pursuant to the requirements of the Securities Exchange Act of 1934, the registrant has duly caused this report to be signed on its behalf by the undersigned hereunto duly authorized.

ACCURAY INCORPORATED

Dated: February 8, 2013

By: /s/ Darren J. Milliken

Darren J. Milliken

Senior Vice President, General Counsel & Corporate Secretary

3

EXHIBIT INDEX

Number	Description							
99.1	Investor Presentation, dated February 7, 2013.							
99.2	Press Release dated February 7, 2013, titled "Accuray Prices Offering of \$100 Million 3.50% Convertible Senior Notes."							
	4							

Accuray Company Overview



About Accuray

Accuray is a radiation oncology company that develops, manufactures and sells personalized, innovative treatment solutions that set the standard of care with the aim of helping patients live longer, better lives. The Company's leading-edge technologies deliver the full range of radiation therapy and radiosurgery treatments.

	Ticker symbol:	Nasdaq: ARAY
f	Principal locations:	Sunnyvale, CA; Madison, WI; Morges, Switzerland; Tokyo, Japan; Hong Kong, China
	Manufacturing sites:	Sunnyvale, CA; Madison, WI; Chengdu, China
	Installed base:	677 systems globally
	TomoTherapy® Acquisition:	June 2011
	Employees:	About 1,000 colleagues globally

1

Forward Looking Statement



Safe Harbor Statement

Statements in this presentation (including the oral commentary that accompanies it) that are not statements of historical fact are forward-looking statements and are subject to the "safe harbor" provisions of the Private Securities Litigation Reform Act of 1995. Forward-looking statements in this presentation relate, but are not limited, to the company's future order growth, revenue growth, and sustained profitability; anticipated trends in gross margins and operating expenses; as well as impact of release of new technologies. Forward-looking statements are subject to risks and uncertainties that could cause actual results to differ materially from expectations, including but not limited to: the extent of market acceptance for the company's products and services; the company's ability to develop and bring to market new or enhanced products; the company's ability to convert backlog to revenue; the success of its worldwide sales and marketing efforts; continuing uncertainty in the global economic environment; and other risks detailed from time to time under the heading "Risk Factors" in the company's report on Form 10-K for fiscal 2012 filed September 10, 2012, our Form 10-Qs filed on November 8, 2012, and February 6, 2013, and as updated from time to time in our other filings with the Securities and Exchange Commission

Forward-looking statements speak only as of the date the statements are made and are based on information available to the company at the time those statements are made and/or management's good faith belief as of that time with respect to future events. The company assumes no obligation to update forward-looking statements to reflect actual performance or results, changes in assumptions or changes in other factors affecting forward-looking information, except to the extent required by applicable securities laws. Accordingly, investors should not put undue reliance on any forward-looking statements.

2

Investment Highlights



Large and growing market

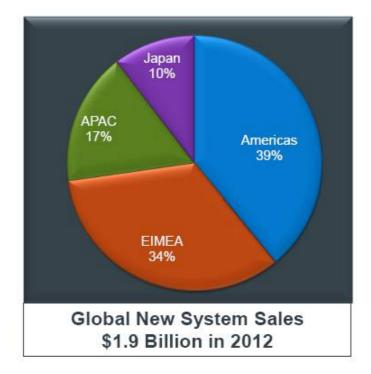
- \$1.9B* global market for radiation therapy systems
 - (International > 60%)
- New leadership
- Significant transformation
 - New product platforms
 - Cultural realignment
 - Restructuring

Profitability/Value creation imperatives

- Accelerate revenue growth and drive profitability
- Create customer and shareholder value

Global Market for Radiation Therapy Systems ACCURAY

- There are two sources of revenue:
 - System sales
 - Service contracts



*Global market estimates based upon: fiscal year filings of market participants; Radiation Therapy Equipment-A Global Strategic Business Report (October 2010)

Accuray in Transition



· Past:

- Technology and R&D focus
- Features and capabilities limited our products to niche market segments

Future:

- Customer focus
- Prioritize and enable commercial strategy
- The new TomoTherapy® product portfolio enables access to mainstream market
- The new CyberKnife® with MLC option expands functionality and broadens patient treatment universe
- Technology and R&D Strategic focus

5

Strategic Imperatives



New Product Cycle – Greatly Expands Market Opportunity

- TomoTherapy®
 - New TomoTherapy[®] H[™] Series capabilities transitions product from niche position to mainstream
- CyberKnife®
 - New CyberKnife® M6™ Series is the premier solution for full-body radiosurgery plus expanded range of treatable patients

Improve Sales & Marketing Execution

- Demonstrate enhanced value proposition of new models for customers
- Focus resources on downstream marketing to support field sales
- Improve selling processes and management

Restructuring

- Right-size operating expenses
- Reinvest in key commercial activities to position the company to accelerate revenue growth

New Products Introduced at ASTRO 2012 ACCURAY





TomoTherapy® H™ Series

- Differentiated helical architecture
- Mainstream product that covers full-spectrum of radiation therapy treatments
- True single-vault solution



CyberKnife® M6™ Series

- Unique robot architecture
- Premier solution for full-body radiosurgery
- MLC option expands range of patients that can be treated

TomoTherapy® System



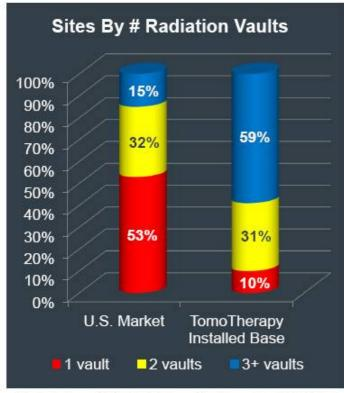
PRE-ASTRO Meeting October 2012

- TomoTherapy® was seen as a specialty system used to deliver IMRT for complex and difficult cases
 - Niche position in market

POST-ASTRO Meeting October 2012

- TomoTherapy® H™ Series
 - New designs for many components
 - Treatments cover entire spectrum of radiation therapy patients
 - Faster treatment times, better throughput
 - New version includes all reliability improvements
 - VoLO™ treatment planning system significantly cuts prep time
 - Helical delivery enhanced improves accuracy that spares healthy tissue
 - Ready for mainstream position in market

TomoTherapy® - Mainstream Opportunity ACCURAY



Туре	Centers	TomoTherapy® Systems	TomoTherapy Share		
3 vaults	343	119	35%		
2 vaults	733	63	9%		
1 vault	1,214	20	2%		
Total	2,290	202	9%		

IMV Radiation Therapy Market Summery Report - 2012

Estimates based upon IMV 2012 Radiation Therapy Market Summary Report (Feb. 2012), and internal Accuray information

9



PRE-ASTRO Meeting October 2012

- CyberKnife® was seen as a specialty system for radiosurgery treatment
 - Niche position in market
- POST-ASTRO Meeting October 2012
 - CyberKnife® M6™ Series
 - MLC can treat larger tumor areas and provide IMRT treatments
 - Improved treatment speed and better patient throughput
 - Strongly supports the trend towards hypofractionation
 - Expands range of treatable patients



Improve Sales & Marketing Execution

- Demonstrate enhanced value proposition of new models for customers
 - New products meet customers' needs across wider range of patients
 - Faster delivery of treatment and quicker planning improve hospital throughput and economics
 - Improved reliability of new TomoTherapy® H™ Series system.
- Focus resources on downstream marketing to support field sales
 - Create and improve selling tools → better demonstrate capabilities of new models
 - Improve and expand training of sales personnel
 - Increase generation of sales leads → help Sales grow pipeline of sales prospects
- Improve selling processes and management
 - Dedicated sales teams to support each product platform
 - Separate selling responsibilities: installed base vs. new accounts
 - Strategic account/GPO sales leader
 - Improve CRM, sales analytics, and sales management

Restructuring



- Establish new cost structure to position company to achieve sustained profitability
 - Rationalize R&D and G&A costs
- Reallocate resources to better support key commercial activities
 - Drive order and revenue momentum
- Transform our company culture
 - Align culture with new business strategy
 - Improve cross-functional alignment to better support commercial execution
 - Drive performance required to create customer and shareholder value

Latest Results: Quarter-End Dec. 31, 2012

A	C	C	U	R	AY"	

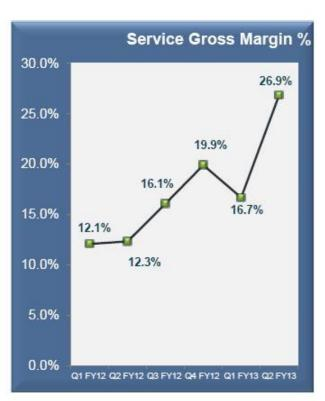
	Q2 FY2013		Q2 FY2012	
Revenue: Product	\$ 33.2	42.7%	\$ 64.5	63.0%
Revenue: Service	44.6	57.3%	38.4	37.0%
	77.7	100.0%	102.9	100.0%
Gr. Profit: Product	16.6	50.0%	36.0	55.9%
Gr. Profit: Service	12.0	26.9%	4.7	12.3%
	28.6	36.7%	40.7	39.6%
R&D	17.0		17.7	
Sales & Marketing	15.8		14.0	
G&A + Restructuring Costs	15.4		12.1	
Oper. Expense	48.2		43.8	
Oper. Profit (Loss)	(19.6)		(3.1)	
Other Inc (Exp)	(1.5)		(3.5)	
Tax Benefit (Exp)	(0.7)		(0.4)	
Discontinued Operations (Loss)	(0.2)		(0.1)	
Net Income (Loss) to ARAY	\$ (22.0)		\$ (7.1)	

Non-GAAP results - See appendix for bridge from GAAP to Non-GAAP

13

Service is growing and profitable







Non-GAAP results - See appendix for bridge from GAAP to Non-GAAP

Shareholder Value Creation Model



Reduce operating expenses

- Reduce operating expenses by approximately \$40M from the level originally reported for FY2012
 - Result: Positions company for profitability and growth

Continue to grow service revenue

- Continue to increase recurring revenue from growth in installed base
- Continue to improve gross profit margin from improvements in reliability of TomoTherapy[®] systems
 - Result: Combination provided quarterly service gross profit of \$12M* in Q2FY13

Generate increased product revenue

- Drive improvement in new order momentum and backlog conversion
- Maintain historical gross profit margin
 - Anticipated Result: Achieve revenue and margin to return to profitability

*Non-GAAP results - See appendix for bridge from GAAP to Non-GAAP

Non-GAAP results



APPENDIX

GAAP to Non-GAAP: Revenue & Cost of Sales Bridge CCURAY

(Extract from 2/6/13 Press Release)

Revenue	Three months ended December 31,									
		2012	2012			2012				
	GAAP		Adjustments			Non-GAAP				
Products	\$	33,170		-8	(A)	\$	33,170			
Services		44,609		(33)	(B)		44,576			
Other		Sample 12		-			200000			
Total	\$	77,779	\$	(33)		\$	77,746			

2011	2011	2011
GAAP	Adjustments	Non-GAAP
63,802	135 (A)	63,937
42,097	(3,693) (B)	38,404
524	1. 100 to	524
106,423	(3,558)	102,865

- (A) As of the close of the acquisition, TomoTherapy's deferred product revenue related to products shipped but not yet installed was written down to the fair value of goods and services remaining to be delivered. As a result, during the three months ended December 31, 2012 and 2011, product revenue recorded by Accuray for the sale of TomoTherapy products was \$-0- and \$0.1 million lower than product revenue that would have been recorded by TomoTherapy if the acquisition had not occurred.
- (B) As of the close of the acquisition, TomoTherapy's deferred service revenue was written up to fair value. As a result, deferred service revenue recognized by Accuray during the three months ended December 31, 2012 and 2011 was less than \$0.1 million and \$3.7 million higher than the amount that would have been recognized by TomoTherapy if the acquisition had not occurred.

Cost of Revenue

	Three months ended December 31,								
	2012	2012	2012 Non-GAAP						
	GAAP	Adjustments							
Products	\$ 18,564	\$ (1,990) (C)	\$ 16,574						
Services	32,589	16 (D)	32,605						
Other	45 5		- SC						
Total	\$ 51,153	\$ (1,974)	\$ 49,179						

2011	26.6		2011				
GAAP	Adju	stments		Non-GAAP			
\$ 32,800	\$	(4,549)	(C)	S	28,251		
33,177		493	(D)		33,670		
203		-			203		
\$ 66,180	5	(4,056)		\$	62,124		

- (C) Products cost of revenue included the following charges arising from the acquisition of TomoTherapy and Morphormics: \$2.0 million during the three months ended December 31, 2012 for amortization of intangible assets created by the acquisitions. For the three months ended December 31, 2011, \$0.7 million due to the write up of finished goods and work-in-process inventory on hand at the time of the acquisition from cost basis to fair value, \$3.8 million for amortization of intangible assets created by the acquisition, and less than \$0.1 million due to employee severance and retention expenses.
- (D) Services cost of revenue included the following adjustments to expenses arising from the acquisition of TomoTherapy during the three months ended December 31, 2012: less than \$(0.1) milion charges for property, plant and equipment revaluation; \$0.1 reductions in expenses due to the roll out of fair value increases in w arranty and loss contracts reserves, both of which were related to service provided during the periods. For the three months ended December 31, 2011: \$1.2 million milion reductions in expenses due to the roll out of fair value increases in w arranty and loss contracts reserves for the periods of service consumed, \$(0.1) million charges for property, plant and equipment revaluation, and \$(0.6) million charges due to employee severance, integration and retention expenses.

Non-GAAP results

GAAP to Non-GAAP: OpEx Bridge



(Extract from 2/6/13 Press Release)

Operating Expenses

operating expenses	T	hree months end	ed December 31,	Three	ber 31,		
	2012	2012	2012	2011	2011	2011	
	GAAP	Adjustments	Non-GAAP	GAAP	Adjustments	Non-GAAP	
Selling and Marketing	\$ 15,761	(11) (E	\$ 15,750	\$ 14,017	\$ (46) (E)	\$ 13,971	
Research and Development	17,239	(188) (F	17,051	18,283	(583) (F)	17,700	
General and Administrative	15,892	(570) (G	15,322	13,395	(1,226) (G)	12,169	
Total	\$ 48,892	\$ (769)	\$ 48,123	\$ 45,695	\$ (1,855)	\$ 43,840	

- (E) For the three months ended December 31, 2012, less than \$0.1 million charge for property, plant and equipment revaluation. For the three months ended December 31, 2011, \$0.1 million charge primarily due to employee severance, integration and retention expenses.
- (F) For the three months ended December 31, 2012; \$0.1 million due to retention expenses from the acquisition of Morphormics, and \$0.1 million due to property, plant and equipment revaluation from acquisition of TomoTherapy. For the three months ended December 31, 2011, \$0.6 million charges primarily due to employee severance, integration and retention expenses.
- (G) For the three months ended December 31, 2012: \$0.2 million related to employee severance and retention due to consolidation of European offices, and \$0.3 million due to property, plant and equipment revaluation due to the acquisition of TomoTherapy. For the three months ended December 31, 2011, \$0.5 million charge due to employee severance and retention expenses, \$0.2 million charge related to preparation for integration of work forces and operations, and \$0.5 million charge for property, plant and equipment revaluation.

Non-GAAP results 18



GAAP to Non-GAAP: Net Loss

(Extract from 2/6/13 Press Release)

Net loss attributable to Stockholders

	Three	mon	ths end	ed De	cen	nber 31,	Three Months Ended December 31,						
	2012	- 3	2012		-	2012		2011		2011			2011
	GAAP	Adju	ıstm e ni	s		Non-GAAP		GAAP	Adju	stments			Non-GAAP
Loss From Operations	\$ (22,266)	\$	2,710	(H)	\$	(19,556)	S	(5,452)	\$	2,353	(H)	\$	(3,099)
Other Expense	(2,580)		1,058	(1)		(1,522)		(4,464)		959	(I)		(3,505)
Provision For Income Taxes	667		-1			667		367		100			367
Loss from Continuing Operations	\$ (25,513)	\$	3,768		\$	(21,745)	\$	(10,283)	\$	3,312		\$	(6,971)
Loss from operations of a discontinued variable interest entity	(1,400)					(1,400)		(1,908)		- 4			(1,908)
Loss from deconsolidation of a variable interest entity	(3,442)		3,442	(J)		<u>8</u> 59		3570		U\$2			ō
Loss from discontinued operations, net of tax	\$ (4,842)	\$	3,442		\$	(1,400)	\$	(1,908)	\$	7.5		\$	(1,908)
Loss from discontinued operations attributable to noncontrolling interest	(1,184)		350			(1,184)		(1,804)		9 5 3			(1,804)
Loss from discontinued operations attributable to stockholders	\$ (3,658)	\$	3,442		\$	(216)	\$	(104)	\$	V.#3		\$	(104)
Net Loss Attributable to Stockholders	\$ (29,171)	\$	7,210		\$	(21,961)	\$	(10,387)	\$	3,312		\$	(7,075)

⁽H) Represents impact of all adjustments (A) through (G) on loss from operations.

Non-GAAP results 19

⁽I) Represents non-cash interest expense arising from the accretion of interest expense on the long-term debt.

⁽J) Represents loss from deconsolidation of CPAC.





Q1 FY12 43,401	Q2 FY12 42,097	Q3 FY12 41,720	Q4 FY12	Q1 FY13	Q2 FY13
	42,097	41 720	20 452		
		41,720	39,463	42,120	44,609
37,349	33,177	33,100	30,936	35,063	32,589
13.9%	21.2%	20.7%	21.6%	16.8%	26.9%
Adju	stments to	Non- GA	AP		
Q1 FY12	Q2 FY12	Q3 FY12	Q4 FY12	Q1 FY13	Q2 FY13
(5,067)	(3,693)	(1,548)	244	(59)	(33)
(3,644)	493	620	875	(12)	16 1
	Adju Q1 FY12 (5,067)	Adjustments to Q1 FY12 Q2 FY12 (5,067) (3,693)	Adjustments to Non- GA Q1 FY12 Q2 FY12 Q3 FY12 (5,067) (3,693) (1,548)	Adjustments to Non- GAAP Q1 FY12	Adjustments to Non- GAAP Q1 FY12

GAAP Results

Non-GAAP Results									
)	Q1 FY12	Q2 FY12	Q3 FY12	Q4 FY12	Q1 FY13	Q2 FY13			
Service Revenue	38,334	38,404	40,172	39,707	42,061	44,576			
Service Cost	33,705	33,670	33,720	31,811	35,051	32,605			
Service Gross Margin	12.1%	12.3%	16.1%	19.9%	16.7%	26.9%			

A Primarily related to TomoTherapy's deferred service revenue written up to fair value at the close of the aquisition.

Non-GAAP results 20

B Services cost of revenue included the following adjustments to expenses arising from the acquisition of TomoTherapy; charges due to the write up of service related inventory on hand at the time of the acquisition from cost basis to fair value, charges for property, plant and equipment revaluation, reductions in expenses due to the roll out of fair value increases in warranty and loss contracts reserves, and charges due to employee severance, integration and retention expenses.



Contacts: Tom Rathjen

Vice President, Investor Relations

+1 (408) 789-4458 <u>trathjen@accuray.com</u> Rebecca Phillips Corporate Communications +1 (408) 789-4234 rphillips@accuray.com

ACCURAY PRICES OFFERING OF \$100 MILLION OF 3.50% CONVERTIBLE SENIOR NOTES

SUNNYVALE, Calif., February 7, 2013 — Accuray Incorporated (Nasdaq: ARAY) ("Accuray") today announced the pricing of its offering of \$100 million aggregate principal amount of 3.50% convertible senior notes due 2018 (the "notes"). The notes are being offered and sold to qualified institutional buyers pursuant to Rule 144A under the Securities Act of 1933, as amended. The sale is expected to close on February 13, 2013. Accuray has also granted to the initial purchasers of the notes the right to purchase up to an additional \$15 million aggregate principal amount of notes.

Interest will be payable on the notes semi-annually in arrears at a rate of 3.50% per annum. The notes will be convertible into common stock of Accuray. The initial conversion rate for the notes will be 187.6877 shares of common stock per \$1,000 principal amount of the notes, which is equivalent to an initial conversion price of approximately \$5.33 per share, representing an approximately 20.0% conversion premium based on the closing sale price of Accuray's common stock of \$4.44 per share on February 7, 2013. The notes will mature on February 1, 2018.

Accuray may not redeem the notes prior the maturity date.

Accuray's purpose for the offering is to strengthen its balance sheet in order to help improve its competitive position. It intends to use the net proceeds from the offering for

general corporate purposes, including investing strategically in expanding its business and new product initiatives.

This announcement is neither an offer to sell nor a solicitation of an offer to buy any of these securities and shall not constitute an offer, solicitation or sale in any jurisdiction in which such offer, solicitation or sale is unlawful.

The notes and any shares of common stock issuable upon conversion of the notes have not been and are not expected to be registered under the Securities Act of 1933, as amended, or any state securities laws and may not be offered or sold in the United States or to any U.S. persons absent registration or an applicable exemption from the registration requirements of the Securities Act and applicable state laws.

Safe Harbor Statement

The matters discussed in this release include forward-looking statements. These statements are based on current expectations or beliefs and are subject to factors and uncertainties that could cause actual results to differ materially from those described in the forward-looking statements, including without limitation, the anticipated use of the proceeds of the offering. Accuray is providing this information as of the date of this news release and assumes no obligation to update any forward-looking statement to reflect events or circumstances occurring after the date of this press release.

###